# FORM A: BID (See B8)

1.	Contract Title	SUPPLY AND DELIVE	RY OF AG TRACTORS	
2.	Bidder			
		Name of Bidder		
		Usual Business Name of Bidd	ler as it appears on Invoice (if differer	nt from above)
		Street		
		City	Province	Postal Code
		Email Address of Bidder		
		Facsimile Number		
	(Mailing address if different)	Street or P.O. Box		
		City	Province	Postal Code
		GST Registration Number (if	applicable)	
		The Bidder is:		
	(Choose one)	a sole proprietor		
		a partnership		
		a corporation		
		carrying on business ur	der the above name.	
3.	Contact Person	The Bidder hereby authors the Bidder for purposes	norizes the following contact p of the Bid.	person to represent
		Contact Person	Title	
		Telephone Number	Facsimile Number	
		Email Address		
4.	Definitions		used in the Contract shall h General Conditions and D3.	ave the meanings

5.	Offer	The Bidder hereby offers to perform the Work i Contract for the price(s), in Canadian funds, set appended hereto.	
6.	Commencement of the Work	The Bidder agrees that no Work shall comme receipt of a notice of award from the Award Aucommencement of the Work.	
7.	Contract	The Bidder agrees that the Bid Opportunity in deemed to be incorporated in and to form notwithstanding that not all parts thereof are nec accompany this Bid.	a part of this offer
8.	Addenda	The Bidder certifies that the following addenda has agrees that they shall be deemed to form a part of	
		No Dated	
9.	Time	This offer shall be open for acceptance, binding an period of sixty (60) Calendar Days following the So	
10.	Signatures	The Bidder or the Bidder's authorized official or of	ficials have signed this
		day of	, 20
		Signature of Bidder or Bidder's Authorized Official or Officials	
		(Print here name and official capacity of individual whose signal	ature appears above)
		(Print here name and official capacity of individual whose signal	ature appears above)

# FORM B: PRICES (See B9)

# SUPPLY AND DELIVERY OF AG TRACTORS

# **UNIT PRICES**

ITEM NO.	DESCRIPTION	SPEC. REF.	UNIT	QUANTITY	UNIT PRICE
1.	Ag Tractor 40HP PTO (Open Station) with Turf Tires	17057	Each	3	
1a.	Ag Tractor 40HP PTO (Open Station) with Industrial Tractor Tires	17057	Each	3	
1b.	Option 1: Front Weight Kit	17057	Each	5	
2.	Ag Tractor 45HP PTO (Open Station)	17058	Each	2	
3.	Ag Tractor 60HP PTO (Open Station)	17059	Each	1	
4.	Ag Tractor 60HP PTO with Cab with Turf Tires	17060	Each	6	
4a.	Ag Tractor 60HP PTO with Cab with Industrial Tractor Tires	17060	Each	1	
4b.	Ag Tractor 60HP PTO with Cab with Agricultural Tractor Tires	17060	Each	1	
4c.	Ag Tractor 60HP PTO with Cab with Turf Tires and Agricultural Tires	17060	Each	1	
4d.	Option 2: Front Weight Kit	17060	Each	9	
4e.	Option 3: Rear Wheel Weight Kit	17060	Each	5	
5.	Ag Tractor 75HP PTO with Cab	17061	Each	1	
5a.	Option 4: Rear and Side Flail Mowers	17061	Each	1	

Name of Bidder	

### FORM N: DETAILED SPECIFICATIONS 17057 AG TRACTOR (40HP PTO) OPEN STATION

#### 1.0 DESCRIPTION OF EQUIPMENT

- 1.1 These specifications describe an <u>Ag Tractor</u> and other equipment and features as specified herein.
- 1.2 The **Ag Tractor** shall be a new 2018 model year or newer.
- 1.3 The <u>Ag Tractor</u> and all other items/components shall be the manufacturer's latest model. The equipment shall be furnished complete and ready for operation. Any parts or accessories not specifically mentioned, but which are required to complete and place the equipment and associated attachments in successful operation shall be furnished as though specifically mentioned in these specifications. The equipment and associated attachments, and all parts thereof, shall conform in strength and quality of material and workmanship, to the best standards and engineering practice of the industry.
- 1.4 It will be the responsibility of the Bidder to inform the City of any errors or omissions in these specifications, for under this Contract the Contractor shall be held responsible for the satisfactory operational function of the equipment.

#### 2.0 OTHER SPECIFICATIONS AND STANDARDS

- 2.1 All applicable SAE standards form an integral part of these specifications and shall have precedence in any conflict concerning minimum acceptable standards.
- 2.2 The **Ag Tractor** shall comply with the applicable regulations:

National Safety Mark, NSM = http://www.tc.gc.ca/eng/acts-regulations/acts-road.htm

Manitoba Safety and Health Act, Parts 12, 22 = http://web2.gov.mb.ca/laws/statutes/ccsm/w210e.php and http://www.gov.mb.ca/labour/safety/

Canadian Standards Association, CSA = http://www.csa.ca/about/Default.asp?language=english

Under Writers of Canada, U/L = http://www.ulc.ca/

Society of Automotive Engineers, SAE =http://www.sae.org/

City of Winnipeg Lighting Visibility

Standard=http://winnipeg.ca/matmgt/pdfs/PublicWorksEquipLightingVisibility.pdf.

2.3 It will be the responsibility of the Bidder to inform the City of any deficiencies in these specifications, for under this Contract the Contractor shall be held responsible for the design, performance, reliability and satisfactory operational function of the units.

#### 3.0 SERVICE FACILITY

3.1 For the purpose of warranty repairs, the Bidder shall have an authorized service facility located within 10 km of the boundaries of the City of Winnipeg. The facility, or a portion thereof, shall be dedicated to the service and maintenance of the type equipment being offered. Further to B9.1, Bidders shall provide a description of the service facility including, but not limited to, number of qualified service staff, years of service experience, and general service capabilities within three (3) Business Days upon request of the Contract Administrator.

#### 4.0 REFERENCES

4.1	Provide five (5) references where this equipment is used in a working environment where climatic conditions are similar to the City of Winnipeg.	
5.0	MAKE & MODEL	
5.1	Eligible models are: Kubota L4760, John Deere 4052, Case Farmall 45C or 55C, New Holland Boomer 50 or EQUIVALENT.	
5.2	State make, model and year of the equipment bid-	

#### 6.0 **INSTRUCTIONS FOR COMPLETION OF SPECIFICATIONS**

- 6.1 Each bid will be evaluated based on adherence to all terms, conditions and requirements outlined in the Bid Opportunity package.
- 6.2 All items in these specifications must be answered indicating compliance or non-compliance. BIDDERS SHALL STATE "YES" FOR COMPLIANCE OR STATE DEVIATION, or give reply where requested to do so. Deviations shall be clearly stated and fully detailed. Alternatives will be considered subject to evaluation.
- EACH BIDDER IS REQUIRED TO FILL IN EVERY BLANK. FAILURE TO DO SO MAY BE 6.3 **USED AS A BASIS FOR REJECTION OF BID**

#### 7.0 PERFORMANCE RELIABILITY

- 7.1 The responsibility for the design of the **Ag Tractor**, its performance and reliability shall rest upon the Contractor.
- The term "repeated failures" as used herein is defined to mean that the same component. 7.2 subassembly, or assembly develops repeated defects, breakdowns and/or malfunctions rendering the vehicle inoperative, or requiring repeated shop correction, service and/or replacement during the warranty period applicable for said component, subassembly, of assembly. Minor items or ordinary service adjustments are not included, or considered under the scope of "repeated failures", as well as other factors, such as operational damage due to accidents, misuse or lack of proper maintenance, service and lubrication attention by not following the manufacturer's preventative maintenance schedule.
- 7.3 Where the Ag Tractor develops "repeated failures" in service, the Contractor shall make any necessary engineering changes, repairs, alterations or modifications in order to guarantee reliability of performance.
- 7.4 The equipment shall be capable of consistent top performance in City of Winnipeg Environment. Note: The City of Winnipeg has four seasons with ambient temperatures ranging from approximately 90°F (32°C) to -40°F (-40°C)

#### 8.0 **FUEL**

8.1 Where applicable, all equipment must be fully fuelled upon delivery (no exceptions).

#### 9.0 **QUALIFICATIONS OF MANUFACTURER & CONTRACTOR**

9.1 The manufacturer of the Ag Tractor shall have five (5) years continuous experience manufacturing the equipment.

- 9.2 The manufacturer shall have in effect a documented quality control program ensuring that the quality of materials and workmanship, including welding, conforms to the best standards and engineering practice of the industry.
- 9.3 The Contractor shall have five (5) years continuous experience servicing, repairing and maintaining **Ag Tractor and associated attachments** of the type being offered.

## 10.0 **SPECIFICATIONS**:

#### **ENGINE** 10.1 Engine type Diesel, **state** manufacturer. 10.2 Tier Tier IV final, state. 10.3 Engine HP (Gross) Approx. 48 HP. PTO HP 10.4 Approx. 40 HP. 10.5 Anti-stall feature on engine Protect engine and PTO from stalling when under heavy load (not a governor). 10.6 Auto throttle For synchronizing tractor speed and engine rpm. 10.7 Cruise control For constant working speed. 10.8 Rated speed, RPM State rated RPM Speed. 10.9 Air cleaner Dry type air cleaner. 10.10 Fuel tank capacity State capacity. The City of Winnipeg requires units to carry enough fuel to run 10 shifts without refueling. Normal usage cutting grass and travel between work sites. 10.11 Throttle Hand or foot throttle control, state. **ELECTRICAL** 10.12 Alternator Approx. 45 Amps, State. 10.13 Lockable power disconnect switch Connected to battery. Prevents lowdraw accessories from draining battery in long-term storage. Switch to be lockable with a pad lock. **DRIVE TRAIN** 10.14 Transmission Hydrostatic transmission 4 wheel drive, (3 speed with hi-low range) with adjustable hydrostatic response.

10.15	No. of speeds	<b>State,</b> No. of speeds for forward and reverse.	
10.16	Brakes	Wet, multi disc.	
10.17	Steering	Hydrostatic power steering.	
10.18	Drive	4x4 (4 wheel drive).	
	PTO		
10.19	Туре	Full independent of manual.	
10.20	Rear (rpm)	Approx. 540 rpm.	
	<u>HYDRAULICS</u>		
10.21	Pump gpm	State gpm.	
10.22	Total flow	State total gpm flow.	
10.23	Mid mount hydraulic couplers	Remote hydraulics with ability to control two (2) separate functions, quick release connectors.	
10.24	Rear mount hydraulic couplers	Remote hydraulics with ability to control two (2) separate functions, quick release connectors.	
10.25	Hitch lift	State hitch lift capacity.	
10.26	Hitch category	Adjustable category I-II (3) point hitch. With draw bar. With telescopic lower link ends (adjustable length).	
10.27	Adjustable stabilizer linkage	To secure rear mounted attachments (check chains not acceptable).	
10.28	Safety "U" Brackets/eyelets or equivalent	For attachment of safety chains from attachments.	
	OPERATOR STATION		
10.29	Instrumentation	Alternates, warning light- engine oil pressure light. Gauges – water, fuel, tachometer w/ hour meter.	
10.30	Hardtop canopy	Over operator station (attached to ROPS.	
10.31	Work lights LED	Two (2) Front and two (2) rear work lights.	
10.32	Seat	Adjustable seat (swivel), with air suspension.	

10.33 Fire extinguish	er	2.5 lbs. High volume ABC type, State	
		location.	
10.34 Safety lighting		Make and model Hella MLB 100 (12-24 VDC) P/N H27996001. Nonmagnetic (LED Micro Light Bar) wired directly to the ignition, mounted slightly behind top to centered on top of ROPS.	
10.35 Safety flashers brake lights	, turn signals and	Safety flasher, turn signals and brake lights required.	
10.36 Slow moving s	ign	Slow-moving vehicle warning triangle.	
10.37 Back-up alarm		State dB.	
10.38 Horn		Located on steering wheel or dash panel.	·
DIMENSIONS			
10.39 Length		State overall length with 3 point hitch.	
10.40 Width		State overall width in inches.	
10.41 Wheelbase		State wheelbase in inches.	
10.42 Height		State height to top of canopy in inches.	
10.43 Weight		State total operating weight.	
10.44 Radius		State turning radius.	
TOOL BOX			
10.45 Waterproof too	l box	Made from metal for stowage of personal belongings. <b>State</b> location.	
ELECTRICAL VALVES	& REMOTE		
10.46 Light socket		7 pin connector implement light socket with capability to function brake lights of implements.	
10.47 Remote contro	l valves	Two (2) pairs each mid and rear.	
	HT KIT (OPTION)		
·		cated on Form B: Prices Item 1b.	
-	(5) units to have the fo		
10.48 Front Detachal	ole weights	Front bracket assembly with retaining pin, quick attach pin. Seven (7) approx. 55 lbs/each suitcase style weights. Total weight approx. 385 lbs.	

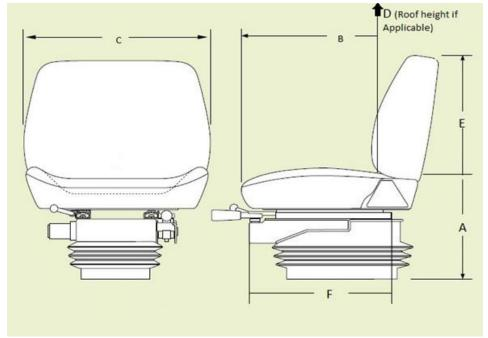
# **TIRES**

# Note: Three (3) Units to have Turf R3 tires to be priced only as indicated on Form B: Prices Item 1.

10.49	Tire size, turf	Turf tires Tread-R3, <b>state</b> tire size, make/model, front and rear.	
10.50	Spare tires (turf)	One (1) front.	
	Note: Three (3) Units to have Industrindicated on Form B: Prices Item 1a	rial Tractor R4 tires to be priced only as	
10.51	One (1) set of industrial tractor R4 tires	Industrial Tractor Tread-R4 tires, <b>state</b> tire size, make/model, front and rear.	
10.52	Spare tires (Industrial Tractor R4)	One (1) front and one (1) rear.	
11.0	OPERATOR STATION ERGONOMICS	<u>S</u>	
	Entry/ Exit		
11.1	First step entry height	State, height of first step in inches.	
11.2	First handhold entry height	<b>State,</b> first handhold entry height in inches.	
11.3	Access to equipment	State, door opening height in inches.	
11.4	Access to equipment	State, door opening width in inches.	
11.5	Designed to prevent slipping	Anti-slip steps/handholds (Y or N)?	

Seat (use below diagram to answer questions)

11.6



11.7	Sitting height range from floor	State, seat height range in inches.
11.8	(where feet rest) (A) Seat length/depth (B)	State, seat length/depth in inches.
		, ,
11.9	Seat width (C)	State, seat width in inches.
	Cab height from seat to roof (if applicable) (D)	State, cab height range in inches.
11.11	Back rest height (E)	State, back rest height in inches.
11.12	Seat travel range (F)	State, seat travel in inches.
11.13	Lumbar support	Is lumbar support provided (Y or N)?
11.14	Head rest	Is head rest provided (Y or N)?
_	Seat is made of breathable material	State, type of seat material.

# **Operation**

11.16	Reaching distance to usual work	State, reaching distance in inches.
11.17	Maximum reaching distance	State, maximum reach distance in inches.
11.18	Adjustable pedals (accelerator/brake/clutch)	Are pedals adjustable (Y or N)?
11.19	Adjustable steering wheel	Is steering wheel adjustable (Y or N)?
11.20	Adjustable shoulder belt	Is belt adjustable and anchored (Y orN)?

# Cargo Area

11.21	Lid opens to provide adequate space	Lid opens to provide adequate space.	
11.22	Loading height	State, trunk height in inches.	
	<b>Environment</b>		
11.23	Operator compartment is insulated from equipment noise (while operating)	State, dBA inside cab while operating.	
11.24	Operator insulated from equipment vibration	Is operator insulated from vibration (Y or N)?	
11.25	Heating/cooling systems	State, cab temperature range.	
11.26	Cab lighting	State, lumens inside cab.	
12.0	WARRANTY		
12.1	Basic coverage	(Complete Machine) Warranty 2 years, 2000 hours.	
12.2	Powertrain	(Engine, Transmission) Warranty 2 years 2000 hours.	
12.3	Hydraulics warranty	(Hydraulics) Warranty 2 years, 2000 hours.	
12.4	Batteries warranty	(Batteries) Warranty 1 year.	
12.5	Tires warranty	(Tires) Warranty 1 year.	
12.6	Electrical warranty	(Electrical) Warranty 2 years, 2000 hours.	
12.7	All warranty information shall be detailed successful bidder shall provide all public of the equipment. Bidder shall state all	ished warranty information upon delivery	
13.0	DELIVERY		
13.1	Delivery Point: The complete unit shall		
	applicable) to the WFMA 185 Tecumse	repaid, including invoice and N.I.V.S. (if she street, Winnipeg MB. The successful or Administrator the delivery address prior	
13.2	Delivery Time: To be delivered within to 15, 2018. Equipment shall be delivered Business Days.	the approximate time frame March 1 to ed between 8:00 am and 2:00 pm on	
13.3	Delivery Contact: The Contractor shall prior to delivery of the equipment.	contact the Contract Administrator	
13.4	P.D.I: A pre-delivery inspection shall be equipment. Proof upon inspection includes		

14.0	MANUALS	
14.1	Manuals supplied under this contract. The manuals shall cover the complete equipment including all components thereof, CD or USD flash drive is preferred where available.	
14.2	The following manuals shall be supplied with the units when delivered:	
	a) Operator's manual – Three (3) per unit (one operator manual shall be sent to the Equipment Operator Training Branch.	
	b) Parts and service manuals – one (1) complete sets including preventative maintenance schedules. CDs or USB flash drive are preferred.	
15.0	PARTS/LABOUR PRICING	
15.1	Bidder to provide City of Winnipeg Parts Discount % Pricing from retail parts pricing. <b>State percentage discount-</b>	%
15.2	Bidder to provide City of Winnipeg Labor Discount % Pricing from Retail shop labor rate. <b>State percentage discount-</b>	%
16.0	FIRST SERVICE PREVENTATIVE MAINTENANCE KIT	
16.1	In order to assure minimum downtime of the equipment in future service, the	
	Contractor shall provide one (1) complete replacement set of new OEM filters for each unit purchased. The set of required filters shall include (if applicable to the equipment type) air, fuel, oil, cab and hydraulic, or otherwise all known necessary common replacement filters required for the first preventative maintenance servicing.	
16.2	The Contractor shall provide a list of factory recommended lubricants to be used	
	with the equipment, as well as a complete cross reference guide for all warranty approved lubricants and filters that can be used during preventative maintenance servicing.	

### FORM N: DETAILED SPECIFICATIONS 17058 AG TRACTOR (45HP PTO) OPEN STATION

#### 1.0 DESCRIPTION OF EQUIPMENT

- 1.1 These specifications describe an <u>Ag Tractor</u> and other equipment and features as specified herein.
- 1.2 The **Ag Tractor** shall be a new 2018 model year or newer.
- 1.3 The <u>Ag Tractor</u> and all other items/components shall be the manufacturer's latest model. The equipment shall be furnished complete and ready for operation. Any parts or accessories not specifically mentioned, but which are required to complete and place the equipment and associated attachments in successful operation shall be furnished as though specifically mentioned in these specifications. The equipment and associated attachments, and all parts thereof, shall conform in strength and quality of material and workmanship, to the best standards and engineering practice of the industry.
- 1.4 It will be the responsibility of the Bidder to inform the City of any errors or omissions in these specifications, for under this Contract the Contractor shall be held responsible for the satisfactory operational function of the equipment.

#### 2.0 OTHER SPECIFICATIONS AND STANDARDS

- 2.1 All applicable SAE standards form an integral part of these specifications and shall have precedence in any conflict concerning minimum acceptable standards.
- 2.2 The **Ag Tractor** shall comply with the applicable regulations:

National Safety Mark, NSM = http://www.tc.gc.ca/eng/acts-regulations/acts-road.htm

Manitoba Safety and Health Act, Parts 12, 22 = http://web2.gov.mb.ca/laws/statutes/ccsm/w210e.php and http://www.gov.mb.ca/labour/safety/

Canadian Standards Association, CSA = http://www.csa.ca/about/Default.asp?language=english

Under Writers of Canada, U/L = http://www.ulc.ca/

Society of Automotive Engineers, SAE =http://www.sae.org/

City of Winnipeg Lighting Visibility

Standard=http://winnipeg.ca/matmgt/pdfs/PublicWorksEquipLightingVisibility.pdf.

2.3 It will be the responsibility of the Bidder to inform the City of any deficiencies in these specifications, for under this Contract the Contractor shall be held responsible for the design, performance, reliability and satisfactory operational function of the units.

#### 3.0 SERVICE FACILITY

3.1 For the purpose of warranty repairs, the Bidder shall have an authorized service facility located within 10 km of the boundaries of the City of Winnipeg. The facility, or a portion thereof, shall be dedicated to the service and maintenance of the type equipment being offered. Further to B9.1, Bidders shall provide a description of the service facility including, but not limited to, number of qualified service staff, years of service experience, and general service capabilities within three (3) Business Days upon request of the Contract Administrator.

#### 4.0 REFERENCES

4.1	Provide five (5) references where this equipment is used in a working environment where climatic conditions are similar to the City of Winnipeg.		
5.0	MAKE & MODEL		
5.1	Eligible models are: Kubota L5460, John Deere 4066, Case Farmall 55C, New Holland Boomer 55 or EQUIVALENT.		
5.2	State make, model and year of the equipment bid-		

#### 6.0 **INSTRUCTIONS FOR COMPLETION OF SPECIFICATIONS**

- 6.1 Each bid will be evaluated based on adherence to all terms, conditions and requirements outlined in the Bid Opportunity package.
- 6.2 All items in these specifications must be answered indicating compliance or non-compliance. BIDDERS SHALL STATE "YES" FOR COMPLIANCE OR STATE DEVIATION, or give reply where requested to do so. Deviations shall be clearly stated and fully detailed. Alternatives will be considered subject to evaluation.
- EACH BIDDER IS REQUIRED TO FILL IN EVERY BLANK. FAILURE TO DO SO MAY BE 6.3 **USED AS A BASIS FOR REJECTION OF BID**

#### 7.0 PERFORMANCE RELIABILITY

- 7.1 The responsibility for the design of the **Ag Tractor**, its performance and reliability shall rest upon the Contractor.
- The term "repeated failures" as used herein is defined to mean that the same component. 7.2 subassembly, or assembly develops repeated defects, breakdowns and/or malfunctions rendering the vehicle inoperative, or requiring repeated shop correction, service and/or replacement during the warranty period applicable for said component, subassembly, of assembly. Minor items or ordinary service adjustments are not included, or considered under the scope of "repeated failures", as well as other factors, such as operational damage due to accidents, misuse or lack of proper maintenance, service and lubrication attention by not following the manufacturer's preventative maintenance schedule.
- 7.3 Where the Ag Tractor develops "repeated failures" in service, the Contractor shall make any necessary engineering changes, repairs, alterations or modifications in order to guarantee reliability of performance.
- 7.4 The equipment shall be capable of consistent top performance in City of Winnipeg Environment. Note: The City of Winnipeg has four seasons with ambient temperatures ranging from approximately 90°F (32°C) to -40°F (-40°C)

#### 8.0 **FUEL**

8.1 Where applicable, all equipment must be fully fuelled upon delivery (no exceptions).

#### 9.0 **QUALIFICATIONS OF MANUFACTURER & CONTRACTOR**

9.1 The manufacturer of the Ag Tractor shall have five (5) years continuous experience manufacturing the equipment.

- 9.2 The manufacturer shall have in effect a documented quality control program ensuring that the quality of materials and workmanship, including welding, conforms to the best standards and engineering practice of the industry.
- 9.3 The Contractor shall have five (5) years continuous experience servicing, repairing and maintaining **Ag Tractor and associated attachments** of the type being offered.

## 10.0 **SPECIFICATIONS**:

#### **ENGINE** 10.1 Engine type Diesel, **state** manufacturer. 10.2 Tier Tier IV final, state. 10.3 Engine HP (Gross) Approx. 55 HP. PTO HP 10.4 Approx. 45 HP. 10.5 Anti-stall feature on engine Protect engine and PTO from stalling when under heavy load. 10.6 Auto throttle For synchronizing tractor speed and engine rpm. 10.7 Cruise control For constant working speed. 10.8 Rated speed, RPM State rated RPM Speed. 10.9 Air cleaner Dry type air cleaner. 10.10 Fuel tank capacity State capacity. The City of Winnipeg requires units to carry enough fuel to run 10 shifts without refueling. Normal usage cutting grass and travel between work sites. 10.11 Throttle Hand or foot throttle control, state. 10.12 Engine block heater Cold weather operation. **ELECTRICAL** Approx. 45 Amps, State. 10.13 Alternator 10.14 Lockable power disconnect switch Connected to battery. Prevents lowdraw accessories from draining battery in long-term storage. Switch to be lockable with a pad lock. **DRIVE TRAIN** 10.15 Transmission Hydrostatic transmission 4 wheel drive, (3 speed with hi-low range) with

adjustable hydrostatic response.

10.16	No. of speeds	<b>State</b> , No. of speeds for forward and reverse.	
10.17	Brakes	Wet, multi disc.	
10.18	Steering	Hydrostatic power steering.	
10.19	Drive	4x4 (4 wheel drive).	
	<u>PTO</u>		
10.20	Туре	Full independent of manual.	
10.21	Rear (rpm)	Approx. 540 rpm.	
	HYDRAULICS		
10.22	Pump gpm	State gpm.	
10.23	Total flow	State total gpm flow.	
10.24	Mid mount hydraulic couplers	Remote hydraulics with ability to control two separate functions, quick release connectors.	
10.25	Rear mount hydraulic couplers	Remote hydraulics with ability to control two (2) separate functions, quick release connectors.	
10.26	Hitch lift	State hitch lift capacity.	
10.27	Hitch category	Adjustable category I-II (3) point hitch. With draw bar. With telescopic lower link ends (adjustable length).	
10.28	Adjustable stabilizer linkage	To secure rear mounted attachments (check chains not acceptable).	
10.29	Safety "U" Brackets/eyelets or equivalent	For attachment of safety chains from implements.	
	OPERATOR STATION		
10.30	Instrumentation	Alternates, warning light- engine oil pressure light. Gauges – water, fuel, tachometer w/ hour meter.	
10.31	Hardtop canopy	Over operator station (attached to ROPS.	
10.32	LED Work lights	Two (2) front and two (2) rear LED work lights.	
10.33	Seat	Adjustable seat (swivel), with air suspension.	

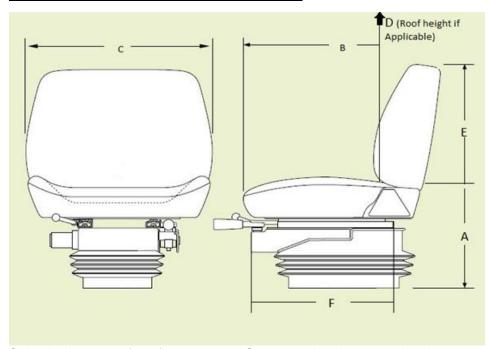
10.34	Fire extinguisher	2.5 lbs. High volume ABC type, <b>State</b> location.	
10.35	Safety lighting	Make and model Hella MLB 100 (12-24 VDC) P/N H27996001. Nonmagnetic (LED Micro Light Bar) wired directly to the ignition, mounted slightly behind top to centered on top of ROPS.	
10.36	Safety flashers, turn signals and brake lights	Safety flasher, turn signals and brakelights required.	
10.37	Slow moving sign	Slow-moving vehicle warning triangle.	
10.38	Back-up alarm	State dB.	
10.39	Horn	Located on steering wheel or dash panel.	
	ELECTRICAL & REMOTE VALVES		
10.40	Light socket	7 pin connector implement light socket with capability to function brake lights of implements.	
10.41	Remote control valves	Two (2) pairs each mid and two (2) pairs each rear.	
	TIRES		
10.42	One (1) set of turf R3 tires	Turf R3 tires, <b>state</b> tire size, make/model, front and rear.	
10.43	Spare tires (turf R3)	One (1) front	
	<u>DIMENSIONS</u>		
10.44	Length	State overall length with 3 point hitch	
10.45	Width	State overall width in inches.	
10.46	Wheelbase	State wheelbase in inches.	
10.47	Height	State height to top of canopy in inches.	
10.48	Weight	State total operating weight.	
10.49	Radius	State turning radius	
10.50	TOOL BOX		
	Waterproof tool box	Made from metal for stowage of personal belongings. <b>State</b> location.	

# 11.0 **OPERATOR STATION ERGONOMICS**

# **Entry/ Exit**

11.1	First step entry height	State, height of first step in inches.	
11.2	First handhold entry height	State, first handhold entry height in	
11.3	Access to equipment	inches.  State, door opening height in inches.	
11.4	Access to equipment	State, door opening width in inches.	
11.5	Designed to prevent slipping	Anti-slip steps/handholds (Y or N)?	

# Seat (use below diagram to answer questions)



11.6	Sitting height range from floor (where feet rest) (A)	State, seat height range in inches.	
11.7	Seat length/depth (B)	State, seat length/depth in inches.	
11.8	Seat width (C)	State, seat width in inches.	
11.9	Cab height from seat to roof (if applicable) (D)	State, cab height range in inches.	
11.10	Back rest height (E)	State, back rest height in inches.	
11.11	Seat travel range (F)	State, seat travel in inches.	
11.12	Lumbar support	Is lumbar support provided (Y or N)?	
11.13	Head rest	Is head rest provided (Y or N)?	
11.14	Seat is made of breathable material	State, type of seat material.	

# **Operation**

11.15	Reaching distance to usual work	State, reaching distance in inches.	
11.16	Maximum reaching distance	State, maximum reach distance in inches.	
11.17	Adjustable pedals (accelerator/brake/clutch)	Are pedals adjustable (Y or N)?	
11.18	Adjustable steering wheel	Is steering wheel adjustable (Y or N)?	
11.19	Adjustable shoulder belt	Is belt adjustable and anchored (Y or N)?	
	Cargo Area		
11.20	Lid opens to provide adequate space	Lid opens to provide adequate space.	
11.21	Loading height	State, trunk height in inches.	
	Environment		
11.22	Operator compartment is	State, dBA inside cab while operating.	
	insulated from equipment noise (while operating)		
11.23	Operator insulated from equipment vibration	Is operator insulated from vibration (Y or N)?	
11.24	Heating/cooling systems	State, cab temperature range.	
11.25	Cab lighting	State, lumens inside cab.	
12.0	WARRANTY		
12.1	Basic coverage	(Complete Machine) Warranty 2 years, 2000 hours.	
12.2	Powertrain	(Engine, Transmission) Warranty 2 years 2000 hours.	
12.3	Hydraulics warranty	(Hydraulics) Warranty 2 years, 2000 hours.	
12.4	Batteries warranty	(Batteries) Warranty 1 year.	
12.5	Tires warranty	(Tires) Warranty 1 year.	
12.6	Electrical warranty	(Electrical) Warranty 2 years, 2000 hours.	
12.7	All warranty information shall be deta successful bidder shall provide all pul of the equipment. Bidder shall state a	blished warranty information upon delivery	

13.0	DELIVERY	
13.1	Delivery Point: The complete unit shall be serviced, ready for operation and delivered F.O.B. with the freight prepaid, including invoice and N.I.V.S. (if applicable) to the WFMA 185 Tecumseh Street, Winnipeg MB. The successful bidder shall be notified by the Contractor Administrator the delivery address prior to issuance of the purchase order.	
13.2	Delivery Time: To be delivered within the approximate time frame <b>March 1 to 15, 2018</b> . Equipment shall be delivered between 8:00 am and 2:00 pm on Business Days.	
13.3	Delivery Contact: The Contractor shall contact the Contract Administrator prior to delivery of the equipment.	
13.4	P.D.I: A pre-delivery inspection shall be performed by the Contractor on the equipment. Proof upon inspection including completed check list.	
14.0	MANUALS	
14.1	Manuals supplied under this contract. The manuals shall cover the complete equipment including all components thereof, CD or USD flash drive is preferred where available.	
14.2	The following manuals shall be supplied with the units when delivered:	
	a) Operator's manual – Three (3) per unit (one operator manual shall be sent to the Equipment Operator Training Branch.	
	b) Parts and service manuals – one (1) complete sets including preventative maintenance schedules. CDs or USB flash drive are preferred.	
15.0	PARTS/LABOUR PRICING	
15.1	Bidder to provide City of Winnipeg Parts Discount % Pricing from retail parts pricing. <b>State percentage discount-</b>	%
15.2	Bidder to provide City of Winnipeg Labor Discount % Pricing from Retail shop labor rate. <b>State percentage discount-</b>	%
16.0	FIRST SERVICE PREVENTATIVE MAINTENANCE KIT	
16.1	In order to assure minimum downtime of the equipment in future service, the Contractor shall provide one (1) complete replacement set of new OEM filters for each unit purchased. The set of required filters shall include (if applicable to the equipment type) air, fuel, oil, cab and hydraulic, or otherwise all known necessary common replacement filters required for the first preventative maintenance servicing.	
16.2	The Contractor shall provide a list of factory recommended lubricants to be used with the equipment, as well as a complete cross reference guide for all warranty approved lubricants and filters that can be used during preventative maintenance servicing.	

### FORM N: DETAILED SPECIFICATIONS 17059 AG TRACTOR (60HP PTO) OPEN STATION

#### 1.0 DESCRIPTION OF EQUIPMENT

- 1.1 These specifications describe an <u>Ag Tractor</u> and other equipment and features as specified herein.
- 1.2 The **Ag Tractor** shall be a new 2018 model year or newer.
- 1.3 The <u>Ag Tractor</u> and all other items/components shall be the manufacturer's latest model. The equipment shall be furnished complete and ready for operation. Any parts or accessories not specifically mentioned, but which are required to complete and place the equipment and associated attachments in successful operation shall be furnished as though specifically mentioned in these specifications. The equipment and associated attachments, and all parts thereof, shall conform in strength and quality of material and workmanship, to the best standards and engineering practice of the industry.
- 1.4 It will be the responsibility of the Bidder to inform the City of any errors or omissions in these specifications, for under this Contract the Contractor shall be held responsible for the satisfactory operational function of the equipment.

#### 2.0 OTHER SPECIFICATIONS AND STANDARDS

- 2.1 All applicable SAE standards form an integral part of these specifications and shall have precedence in any conflict concerning minimum acceptable standards.
- 2.2 The **Ag Tractor** shall comply with the applicable regulations:

National Safety Mark, NSM = http://www.tc.gc.ca/eng/acts-regulations/acts-road.htm

Manitoba Safety and Health Act, Parts 12, 22 = http://web2.gov.mb.ca/laws/statutes/ccsm/w210e.php and http://www.gov.mb.ca/labour/safety/

Canadian Standards Association, CSA = http://www.csa.ca/about/Default.asp?language=english

Under Writers of Canada, U/L = http://www.ulc.ca/

Society of Automotive Engineers, SAE =http://www.sae.org/

City of Winnipeg Lighting Visibility

Standard=http://winnipeg.ca/matmgt/pdfs/PublicWorksEquipLightingVisibility.pdf.

2.3 It will be the responsibility of the Bidder to inform the City of any deficiencies in these specifications, for under this Contract the Contractor shall be held responsible for the design, performance, reliability and satisfactory operational function of the units.

#### 3.0 SERVICE FACILITY

3.1 For the purpose of warranty repairs, the Bidder shall have an authorized service facility located within 10 km of the boundaries of the City of Winnipeg. The facility, or a portion thereof, shall be dedicated to the service and maintenance of the type equipment being offered. Further to B9.1, Bidders shall provide a description of the service facility including, but not limited to, number of qualified service staff, years of service experience, and general service capabilities within three (3) Business Days upon request of the Contract Administrator.

4.1	Provide five (5) references where this equipment is used in a working environment where climatic conditions are similar to the City of Winnipeg.		
5.0	MAKE & MODEL		
5.1	Eligible models are: Kubota M7060, John Deere 5075, Case Farmall 70A, New Holland T4.75 Powerstar or EQUIVALENT.		
5.2	State make, model and year of the equipment bid-		

#### 6.0 INSTRUCTIONS FOR COMPLETION OF SPECIFICATIONS

- 6.1 Each bid will be evaluated based on adherence to all terms, conditions and requirements outlined in the Bid Opportunity package.
- All items in these specifications must be answered indicating compliance or non-compliance.

  BIDDERS SHALL STATE "YES" FOR COMPLIANCE OR STATE DEVIATION, or give reply where requested to do so. Deviations shall be clearly stated and fully detailed. Alternatives will be considered subject to evaluation.
- 6.3 EACH BIDDER IS REQUIRED TO FILL IN EVERY BLANK. FAILURE TO DO SO MAY BE USED AS A BASIS FOR REJECTION OF BID

#### 7.0 PERFORMANCE RELIABILITY

- 7.1 The responsibility for the design of the **Ag Tractor**, its performance and reliability shall rest upon the Contractor.
- 7.2 The term "repeated failures" as used herein is defined to mean that the same component, subassembly, or assembly develops repeated defects, breakdowns and/or malfunctions rendering the vehicle inoperative, or requiring repeated shop correction, service and/or replacement during the warranty period applicable for said component, subassembly, of assembly. Minor items or ordinary service adjustments are not included, or considered under the scope of "repeated failures", as well as other factors, such as operational damage due to accidents, misuse or lack of proper maintenance, service and lubrication attention by not following the manufacturer's preventative maintenance schedule.
- 7.3 Where the <u>Ag Tractor</u> develops "repeated failures" in service, the Contractor shall make any necessary engineering changes, repairs, alterations or modifications in order to guarantee reliability of performance.
- 7.4 The equipment shall be capable of consistent top performance in City of Winnipeg Environment. Note: The City of Winnipeg has four seasons with ambient temperatures ranging from approximately 90°F (32°C) to -40°F (-40°C)

#### 8.0 FUEL

8.1 Where applicable, all equipment must be fully fuelled upon delivery (no exceptions).

#### 9.0 QUALIFICATIONS OF MANUFACTURER & CONTRACTOR

- 9.1 The manufacturer of the **Ag Tractor** shall have five (5) years continuous experience manufacturing the equipment.
- 9.2 The manufacturer shall have in effect a documented quality control program ensuring that the quality of materials and workmanship, including welding, conforms to the best standards and engineering practice of the industry.
- 9.3 The Contractor shall have five (5) years continuous experience servicing, repairing and maintaining **Ag Tractor and associated attachments** of the type being offered.

## 10.0 **SPECIFICATIONS:**

#### **ENGINE** 10.1 Engine type Diesel, **state** manufacturer. 10.2 Tier Tier IV final, state. 10.3 Engine HP (Gross) Approx. 70 HP. 10.4 PTO HP Approx. 60 HP. 10.5 Rated speed, RPM State rated RPM Speed. 10.6 Air cleaner Dry type air cleaner. 10.7 Fuel tank capacity State capacity. The City of Winnipeg requires units to carry enough fuel to run 10 shifts without refueling. Normal usage cutting grass and travel between work sites. 10.8 Throttle Hand or foot throttle control, state. **ELECTRICAL** 10.9 Alternator Approx. 45 Amps, State. Connected to battery. Prevents low-10.10 Lockable power disconnect switch draw accessories from draining battery in long-term storage. Switch to be lockable with a pad lock. **DRIVE TRAIN** 10.11 **Transmission** Power shuttle with 12 speeds, wet disc clutch. 10.12 No. of speeds State, No. of speeds for forward and reverse. 10.13 **Brakes** Wet, multi disc. 10.14 Steering Hydrostatic power steering. 4x4 (4 wheel drive). 10.15 Drive

	PTO		
10.16	Туре	Full independent of manual.	
10.17	Rear (rpm)	Approx. 540 rpm.	
	<u>HYDRAULICS</u>		
10.18	Pump gpm	State gpm.	
10.19	Total flow	State total gpm flow.	
10.20	Mid mount hydraulic couplers	Remote hydraulics with ability to control two (2) separate functions, quick release connectors.	
10.21	Rear mount hydraulic couplers	Remote hydraulics with ability to control three (3) separate functions, quick release connectors.	
10.22	Hitch lift	State hitch lift capacity.	
10.23	Hitch category	Adjustable category I-II (3) point hitch. With draw bar. With telescopic lower link ends (adjustable length).	
10.24	Adjustable stabilizer linkage	To secure rear mounted attachments (check chains not acceptable).	
10.25	Safety "U" Brackets/eyelets or equivalent	For attachment of safety chains from implements.	
	OPERATOR STATION		
10.26	Instrumentation	Alternates, warning light- engine oil pressure light. Gauges – water, fuel, tachometer w/ hour meter.	
10.27	Hardtop canopy	Over operator station (attached to ROPS.	
10.28	LED Work lights	Two (2) front and two (2) rear LED work lights.	
10.29	Seat	Adjustable seat (swivel), with air suspension.	
10.30	Fire extinguisher	2.5 lbs. High volume ABC type, <b>State</b> location.	
10.31	Safety lighting	Make and model Hella MLB 100 (12-24 VDC) P/N H27996001. Nonmagnetic (LED Micro Light Bar) wired directly to the ignition, mounted slightly behind top to centered on top of ROPS.	

10.32	Safety flashers, turn signals and brake lights	Safety flasher, turn signals and brake lights required.	
10.33	Slow moving sign	Slow-moving vehicle warning triangle.	
10.34	Back-up alarm	State dB.	
10.35	Horn	Located on steering wheel or dash panel.	
	ELECTRICAL & REMOTE VALVES		
10.36	Light socket	7 pin connector implement light socket with capability to function brake lights of implements.	
10.37	Remote control valves	Two (2) pairs each mid and three (3) pairs each rear.	
	<u>TIRES</u>		
10.38	One (1) set of agricultural R1 tires	Agricultural R1 tires, <b>state</b> tire size, make/model, front and rear.	
10.39	Spare tires (Agricultural R1)	One (1) front.	
	<u>DIMENSIONS</u>		
10.40	<u>DIMENSIONS</u> Length	State overall length with 3 point hitch	
10.40 10.41		State overall length with 3 point hitch State overall width in inches.	
	Length	-	
10.41	Length Width	State overall width in inches.	
10.41 10.42	Length Width Wheelbase	State overall width in inches.  State wheelbase in inches.	
10.41 10.42 10.43	Length Width Wheelbase Height	State overall width in inches.  State wheelbase in inches.  State height to top of canopy in inches.	
10.41 10.42 10.43 10.44	Length Width Wheelbase Height Weight Radius	State overall width in inches.  State wheelbase in inches.  State height to top of canopy in inches.  State total operating weight.	
10.41 10.42 10.43 10.44	Length Width Wheelbase Height Weight	State overall width in inches.  State wheelbase in inches.  State height to top of canopy in inches.  State total operating weight.  State turning radius.	
10.41 10.42 10.43 10.44	Length Width Wheelbase Height Weight Radius	State overall width in inches.  State wheelbase in inches.  State height to top of canopy in inches.  State total operating weight.	
10.41 10.42 10.43 10.44 10.45	Length Width Wheelbase Height Weight Radius	State overall width in inches.  State wheelbase in inches.  State height to top of canopy in inches.  State total operating weight.  State turning radius.  Front bracket assembly with retaining pin, quick attach pin. Seven (7) approx. 55 lbs/each suitcase style weights. Total	
10.41 10.42 10.43 10.44 10.45	Length Width Wheelbase Height Weight Radius  WEIGHT KITS Front detachable weights  Rear wheel weights	State overall width in inches.  State wheelbase in inches.  State height to top of canopy in inches.  State total operating weight.  State turning radius.  Front bracket assembly with retaining pin, quick attach pin. Seven (7) approx. 55 lbs/each suitcase style weights. Total weight approx. 385 lbs.  Rear removable weights, 4 in total approx. 180 lbs. each (2 per side). Total	
10.41 10.42 10.43 10.44 10.45	Length Width Wheelbase Height Weight Radius  WEIGHT KITS Front detachable weights	State overall width in inches.  State wheelbase in inches.  State height to top of canopy in inches.  State total operating weight.  State turning radius.  Front bracket assembly with retaining pin, quick attach pin. Seven (7) approx. 55 lbs/each suitcase style weights. Total weight approx. 385 lbs.  Rear removable weights, 4 in total approx. 180 lbs. each (2 per side). Total	

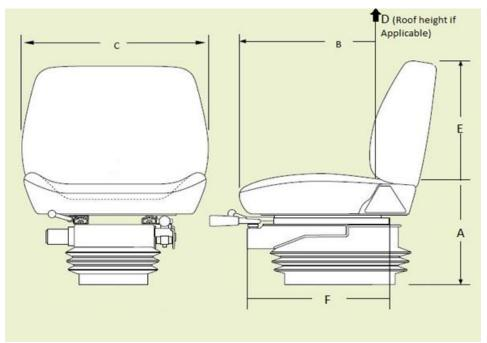
# 11.0 **OPERATOR STATION ERGONOMICS**

## **Entry/ Exit**

material

11.1	First step entry height	State, height of first step in inches.	
11.2	First handhold entry height	<b>State</b> , first handhold entry height in inches.	
11.3	Access to equipment	State, door opening height in inches.	
11.4	Access to equipment	State, door opening width in inches.	
11.5	Designed to prevent slipping	Anti-slip steps/handholds (Y or N)?	

# Seat (use below diagram to answer questions)



11.6	Sitting height range from floor (where feet rest) (A)	State, seat height range in inches.	
11.7	Seat length/depth (B)	State, seat length/depth in inches.	
11.8	Seat width (C)	State, seat width in inches.	
11.9	Cab height from seat to roof (if applicable) (D)	State, cab height range in inches.	
11.10	Back rest height (E)	State, back rest height in inches.	
11.11	Seat travel range (F)	State, seat travel in inches.	
11.12	Lumbar support	Is lumbar support provided (Y or N)?	
11.13	Head rest	Is head rest provided (Y or N)?	
11.14	Seat is made of breathable	State, type of seat material.	

	<u>Operation</u>		
11.15	Reaching distance to usual work	State, reaching distance in inches.	
11.16	Maximum reaching distance	State, maximum reach distance in inches.	
11.17	Adjustable pedals (accelerator/brake/clutch)	Are pedals adjustable (Y or N)?	
11.18	Adjustable steering wheel	Is steering wheel adjustable (Y or N)?	
11.19	Adjustable shoulder belt	Is belt adjustable and anchored (Y or N)?	
	Cargo Area		
11.20	Lid opens to provide adequate	Lid opens to provide adequate space.	
11.21	space Loading height	State, trunk height in inches.	
	Environment		
11.22	Operator compartment is insulated from equipment noise (while operating)	State, dBA inside cab while operating.	
11.23	Operator insulated from equipment vibration	Is operator insulated from vibration (Y or N)?	
11.24	Heating/cooling systems	State, cab temperature range.	
11.25	Cab lighting	State, lumens inside cab.	
40.0			
12.0	WARRANTY		
12.1	Basic coverage	(Complete Machine) Warranty 2 years, 2000 hours.	
12.2	Powertrain	(Engine, Transmission) Warranty 2 years 2000 hours.	
12.3	Hydraulics warranty	(Hydraulics) Warranty 2 years, 2000 hours.	
12.4	Batteries warranty	(Batteries) Warranty 1 year.	
12.5	Tires warranty	(Tires) Warranty 1 year.	
12.6	Electrical warranty	(Electrical) Warranty 2 years, 2000 hours.	
12.7	All warranty information shall be detailed successful bidder shall provide all public of the equipment. Bidder shall state all	ished warranty information upon delivery	

# 13.0 **DELIVERY**

13.1	Delivery Point: The complete unit shall be serviced, ready for operation and delivered F.O.B. with the freight prepaid, including invoice and N.I.V.S. (if applicable) to the WFMA 185 Tecumseh Street, Winnipeg MB. The successful bidder shall be notified by the Contractor Administrator the delivery address prior to issuance of the purchase order.	
13.2	Delivery Time: To be delivered within the approximate time frame March 1 to 15, 2018. Equipment shall be delivered between 8:00 am and 2:00 pm on Business Days.	
13.3	Delivery Contact: The Contractor shall contact the Contract Administrator prior to delivery of the equipment.	
13.4	P.D.I: A pre-delivery inspection shall be performed by the Contractor on the equipment. Proof upon inspection including completed check list.	
14.0	MANUALS	
14.1	Manuals supplied under this contract. The manuals shall cover the complete equipment including all components thereof, CD or USD flash drive is preferred where available.	
14.2	The following manuals shall be supplied with the units when delivered:	
	a) Operator's manual – Three (3) per unit (one operator manual shall be sent to the Equipment Operator Training Branch	
	b) Parts and service manuals – one (1) complete sets including preventative maintenance schedules. CDs or USB flash drive are preferred.	
15.0	PARTS/LABOUR PRICING	
15.1	Bidder to provide City of Winnipeg Parts Discount % Pricing from retail parts pricing. <b>State percentage discount-</b>	%
15.2	Bidder to provide City of Winnipeg Labor Discount % Pricing from Retail shop labor rate. <b>State percentage discount-</b>	%
16.0	FIRST SERVICE PREVENTATIVE MAINTENANCE KIT	
16.1	In order to assure minimum downtime of the equipment in future service, the Contractor shall provide one (1) complete replacement set of new OEM filters for each unit purchased. The set of required filters shall include (if applicable to the equipment type) air, fuel, oil, cab and hydraulic, or otherwise all known necessary common replacement filters required for the first preventative maintenance servicing.	
16.2	The Contractor shall provide a list of factory recommended lubricants to be used with the equipment, as well as a complete cross reference guide for all warranty approved lubricants and filters that can be used during preventative maintenance servicing.	

#### FORM N (R1): DETAILED SPECIFICATIONS 17060 AG TRACTOR (60HP PTO) WITH CAB

#### 1.0 DESCRIPTION OF EQUIPMENT

- 1.1 These specifications describe an <u>Ag Tractor</u> and other equipment and features as specified herein.
- 1.2 The **Ag Tractor** shall be a new 2018 model year or newer.
- 1.3 The <u>Ag Tractor</u> and all other items/components shall be the manufacturer's latest model. The equipment shall be furnished complete and ready for operation. Any parts or accessories not specifically mentioned, but which are required to complete and place the equipment and associated attachments in successful operation shall be furnished as though specifically mentioned in these specifications. The equipment and associated attachments, and all parts thereof, shall conform in strength and quality of material and workmanship, to the best standards and engineering practice of the industry.
- 1.4 It will be the responsibility of the Bidder to inform the City of any errors or omissions in these specifications, for under this Contract the Contractor shall be held responsible for the satisfactory operational function of the equipment.

#### 2.0 OTHER SPECIFICATIONS AND STANDARDS

- 2.1 All applicable SAE standards form an integral part of these specifications and shall have precedence in any conflict concerning minimum acceptable standards.
- 2.2 The **Ag Tractor** shall comply with the applicable regulations:

National Safety Mark, NSM = http://www.tc.gc.ca/eng/acts-regulations/acts-road.htm

Manitoba Safety and Health Act, Parts 12, 22 = http://web2.gov.mb.ca/laws/statutes/ccsm/w210e.php and http://www.gov.mb.ca/labour/safety/

Canadian Standards Association, CSA = http://www.csa.ca/about/Default.asp?language=english

Under Writers of Canada, U/L = http://www.ulc.ca/

Society of Automotive Engineers, SAE =http://www.sae.org/

City of Winnipeg Lighting Visibility

Standard=http://winnipeg.ca/matmgt/pdfs/PublicWorksEquipLightingVisibility.pdf.

2.3 It will be the responsibility of the Bidder to inform the City of any deficiencies in these specifications, for under this Contract the Contractor shall be held responsible for the design, performance, reliability and satisfactory operational function of the units.

#### 3.0 SERVICE FACILITY

3.1 For the purpose of warranty repairs, the Bidder shall have an authorized service facility located within 10 km of the boundaries of the City of Winnipeg. The facility, or a portion thereof, shall be dedicated to the service and maintenance of the type equipment being offered. Further to B9.1, Bidders shall provide a description of the service facility including, but not limited to, number of qualified service staff, years of service experience, and general service capabilities within three (3) Business Days upon request of the Contract Administrator.

4.1	Provide five (5) references where this equipment is used in a working environment where climatic conditions are similar to the City of Winnipeg.
5.0	MAKE & MODEL
5.1	Eligible models are: Kubota M7060, John Deere 5075, Case Farmall 70A, New Holland T4.75 Powerstar or EQUIVALENT.
5.2	State make, model and year of the equipment bid

#### 6.0 <u>INSTRUCTIONS FOR COMPLETION OF SPECIFICATIONS</u>

- 6.1 Each bid will be evaluated based on adherence to all terms, conditions and requirements outlined in the Bid Opportunity package.
- All items in these specifications must be answered indicating compliance or non-compliance.

  BIDDERS SHALL STATE "YES" FOR COMPLIANCE OR STATE DEVIATION, or give reply where requested to do so. Deviations shall be clearly stated and fully detailed. Alternatives will be considered subject to evaluation.
- 6.3 EACH BIDDER IS REQUIRED TO FILL IN EVERY BLANK. FAILURE TO DO SO MAY BE USED AS A BASIS FOR REJECTION OF BID

#### 7.0 PERFORMANCE RELIABILITY

- 7.1 The responsibility for the design of the <u>Ag Tractor</u>, its performance and reliability shall rest upon the Contractor.
- 7.2 The term "repeated failures" as used herein is defined to mean that the same component, subassembly, or assembly develops repeated defects, breakdowns and/or malfunctions rendering the vehicle inoperative, or requiring repeated shop correction, service and/or replacement during the warranty period applicable for said component, subassembly, of assembly. Minor items or ordinary service adjustments are not included, or considered under the scope of "repeated failures", as well as other factors, such as operational damage due to accidents, misuse or lack of proper maintenance, service and lubrication attention by not following the manufacturer's preventative maintenance schedule.
- 7.3 Where the <u>Ag Tractor</u> develops "repeated failures" in service, the Contractor shall make any necessary engineering changes, repairs, alterations or modifications in order to guarantee reliability of performance.
- 7.4 The equipment shall be capable of consistent top performance in City of Winnipeg Environment. Note: The City of Winnipeg has four seasons with ambient temperatures ranging from approximately 90°F (32°C) to -40°F (-40°C)

#### 8.0 FUEL

8.1 Where applicable, all equipment must be fully fuelled upon delivery (no exceptions).

#### 9.0 QUALIFICATIONS OF MANUFACTURER & CONTRACTOR

- 9.1 The manufacturer of the **Ag Tractor** shall have five (5) years continuous experience manufacturing the equipment.
- 9.2 The manufacturer shall have in effect a documented quality control program ensuring that the quality of materials and workmanship, including welding, conforms to the best standards and engineering practice of the industry.
- 9.3 The Contractor shall have five (5) years continuous experience servicing, repairing and maintaining **Ag Tractor and associated attachments** of the type being offered.

#### 10.0 SPECIFICATIONS:

#### **ENGINE** 10.1 Engine type Diesel, **state** manufacturer. 10.2 Tier Tier IV interim or final, state. 10.3 Engine HP (Gross) Approx. 70 HP. 10.4 PTO HP Approx. 60 HP. 10.5 Rated speed, RPM State rated RPM Speed. 10.6 Air cleaner Dry type air cleaner. 10.7 Fuel tank capacity State capacity. The City of Winnipeg requires units to carry enough fuel to run 10 shifts without refueling. Normal usage cutting grass and travel between work sites. 10.8 Throttle Hand or foot throttle control, state. 10.9 Engine block heater Cold weather operation. **ELECTRICAL** Approx. 100 Amps, State. 10.10 Alternator Lockable power disconnect switch Connected to battery. Prevents low-10.11 draw accessories from draining battery in long-term storage. Switch to be lockable with a pad lock. **DRIVE TRAIN** 10.12 **Transmission** Power shuttle with 12 speeds, wet disc clutch. State, No. of speeds for forward and 10.13 No. of speeds reverse. 10.14 Wet, multi disc. Brakes

10.15	Steering	Hydrostatic power steering.	
10.16	Drive	4x4 (4 wheel drive).	
	PTO		
10.17	Туре	Full independent of manual.	
10.18	Rear 540 rpm	Approx. 540/540E (with economy	
		operation that lowers engine RPM to save fuel).	
		save rucij.	
	HYDRAULICS		
10.19	Pump gpm	State gpm.	
10.20	Total flow	State total gpm flow.	
10.21	Mid mount hydraulic couplers	Remote hydraulics with ability to control	
		two (2) separate functions, quick release connectors.	
10.22	Rear mount hydraulic couplers	Remote hydraulics with ability to control Three (3) separate functions, quick	
		release connectors.	
10.23	Hitch lift	State hitch lift capacity.	
10.24	Hitch category	Adjustable category I and II (3) point	
		hitch. With draw bar. With telescopic lower link ends (adjustable lengths).	
40.05	A divertable etablican links as		
10.25	Adjustable stabilizer linkage	To secure rear mounted attachments (check chains not acceptable).	
10.26	Safety "U" Brackets/eyelets or	For attachment of safety chains from	
	equivalent	implements.	
	CAB		
10.27	Factory cab	After market not acceptable.	
10.28	Instrumentation	Alternates, warning light- engine oil	
		pressure light. Gauges – water, fuel, tachometer w/ hour meter	
10.29	Cab	Cab with heat and A/C with ROPS with seat belt.	
10.30	Cab doors	Two (2) door opening.	
10.31	Radio	AM/FM/CD or MP3.	
10.32	LED Work lights	Two (2) front and two (2) rear work lights.	=
10.33	Seat	Air ride seat with compressor.	
		ı	

10.34	Wipers	Front and rear wiper/washer.	
10.35	Air circulation	Cab air recirculation.	
10.36	Rear window defrost	Electric grid on rear windows.	
10.37	Roof vent (pop-up style)	Preferred but not required, state.	
10.38	Sun visor	Front.	
10.39	Cutter/breaker	Combination seat belt cutter and glass breaker.	
10.40	Fire extinguisher	2.5 lbs. High volume ABC type, <b>State</b> location.	
10.41	Safety lighting	Make and Model: Whelen L31 Series Super-LED, SAE Class 1 (or equivalent) Blue/Amber (individual control) Low Dome Beacon, 360 degree visibility. Wired through ignition, lights shall be wired for separate amber and separate blue labelled independently "winter", "off", "summer". The winter mode will turn on both blue and amber, the summer will only turn on the amber lights.	
10.42	Slow moving sign	Slow-moving vehicle warning triangle.	
10.43	Safety flashers, turn signals and brake lights	Safety flasher, turn signals and brake lights required.	
10.44	Back-up alarm	State dB.	
10.45	Horn	Located on steering wheel or dash panel	
10.46	Mirrors	Rear view and view mirrors.	
	ELECTRICAL & REMOTE VALVES		
10.47	Light socket	7 pin connector implement light socket with capability to function brake lights of implements.	
10.48	Remote control valves	Three (3) pairs rear, two (2) pairs mid mount.	
	TIRES		
	Note: Six (6) Units to have Turf R3 ti Form B: Prices Item 4.	res to be priced only as indicated on	
10.49	Tire size, turf R3	Turf R3 tires, <b>state</b> tire size, make/model, front and rear.	
10.50	Spare tires (turf R3)	One (1) front.	

	Note: One (1) Units to have Indust indicated on Form B: Prices Item	rial Tractor R4 tires to be priced only as 4a.	
10.51	Tire size, industrial tractor R4	Industrial tractor R4 tires, <b>state</b> tire size, make/model, front and rear.	
10.52	Spare tires (industrial tractor R4)	One (1) front.	
	Note: one (1) Units to have Agricu indicated on Form B: Prices Item	Itural R1 tires to be priced only as 4b.	
10.53	Tire size, agricultural tractor R1	Agricultural R1 tires, state tire size,	
10.54	Spare tires (agricultural tractor R1)	make/model, front and rear. One (1) front and one (1) rear.	
	Note: One (1) Unit to have a set of to be priced only as indicated on l	Agricultural R1 and a set of Turf R3 tires Form B: Prices Item 4c.	
10.55	One (1) set of turf R3 tires	Turf R3 tires, <b>state</b> tire size, make/model, front and rear.	
10.56	One (1) set of agricultural tractor	Agricultural R1 tires, <b>state</b> tire size,	
10.57	R1tires Turf tires to be installed at time of de	make/model, front and rear. elivery.	
	DIMENSIONS		
10.58	Length	State overall length with 3 point hitch.	
10.59	Width	State overall width in inches.	
10.60	Wheelbase	State wheelbase in inches.	
10.61	Height	State height to top of cab in inches.	
10.62	Weight	State total operating weight.	
10.63	Radius	State turning radius.	
10.64	Loader	Quick attachment and removal without tools.	
	<u>ATTACHMENTS</u>		
	Note: Options to be priced only as 4e. Option 2: Front Weight Kit	s indicated on Form B: Prices Item 4d and	
10.65	Front Detachable weights	Front bracket assembly with retaining pin, quick attach pin. Ten (10) approx. 100 lbs/each suitcase style weights. Total weight approx. 1000 lbs.	

# Option 3: Rear Wheel Weight Kit

10.66 Rear wheel weights

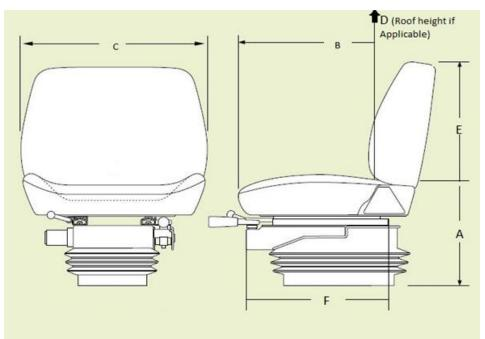
Rear removable weights, 4 in total approx. 180 lbs. each (2 per side). Total weight approx. 720 lbs.

## 11.0 **OPERATOR STATION ERGONOMICS**

# **Entry/ Exit**

11.1	First step entry height	State, height of first step in inches.	
11.2	First handhold entry height	State, first handhold entry height in	
11.3	Access to equipment	inches.  State, door opening height in inches.	
11.4	Access to equipment	State, door opening width in inches.	
11.5	Designed to prevent slipping	Anti-slip steps/handholds (Y or N)?	

## Seat (use below diagram to answer questions)



11.6	Sitting height range from floor	State, seat height range in inches.
	(where feet rest) (A)	
11.7	Seat length/depth (B)	State, seat length/depth in inches.
11.8	Seat width (C)	State, seat width in inches.
11.0	Cab baight from aget to reaf (if	State och height range in inches
11.9	Cab height from seat to roof (if applicable) (D)	State, cab height range in inches.
11.10	Back rest height (E)	State, back rest height in inches.
0	Baok rost hoight (E)	State, Back root height in money.
11.11	Seat travel range (F)	State, seat travel in inches.

11.12	Lumbar support	Is lumbar support provided (Y or N)?	
11.13	Head rest	Is head rest provided (Y or N)?	
11.14	Seat is made of breathable material	State, type of seat material.	
	<u>Operation</u>		
11.15	Reaching distance to usual work	State, reaching distance in inches.	
11.16	Maximum reaching distance	State, maximum reach distance in	
11.17	Adjustable pedals (accelerator/brake/clutch)	inches. Are pedals adjustable (Y or N)?	
11.18	Adjustable steering wheel	Is steering wheel adjustable (Y or N)?	
11.19	Adjustable shoulder belt	Is belt adjustable and anchored (Y or N)?	
	Cargo Area		
11.20	Lid opens to provide adequate	Lid opens to provide adequate space.	
11.21	space Loading height	State, trunk height in inches.	
	<u>Environment</u>		
11.22	Operator compartment is insulated from equipment noise (while operating)	State, dBA inside cab while operating.	·
11.23	Operator insulated from equipment vibration	Is operator insulated from vibration (Y or N)?	
11.24	Heating/cooling systems	State, cab temperature range.	
11.25	Cab lighting	State, lumens inside cab.	
12.0	WARRANTY		
12.1	Basic coverage	(Complete Machine) Warranty 2 years, 2000 hours.	
12.2	Powertrain	(Engine, Transmission) Warranty 2 years 2000 hours.	
12.3	Hydraulics warranty	(Hydraulics) Warranty 2 years, 2000 hours.	
12.4	Batteries warranty	(Batteries) Warranty 1 year.	

12.6	Electrical warranty	(Electrical) Warranty 2 years, 2000 hours.	
12.7	All warranty information shall be detailed successful bidder shall provide all public of the equipment. Bidder shall state all	ished warranty information upon delivery	
13.0	DELIVERY		
13.1	applicable) to the WFMA 185 Tecumse	be serviced, ready for operation epaid, including invoice and N.I.V.S. (if eh Street, Winnipeg MB. The successful or Administrator the delivery address prior	
13.2	Delivery Time: To be delivered within to 15, 2018. Equipment shall be delivered Business Days.	the approximate time frame March 1 to ed between 8:00 am and 2:00 pm on	
13.3	Delivery Contact: The Contractor shall prior to delivery of the equipment.	contact the Contract Administrator	
13.4	P.D.I: A pre-delivery inspection shall be equipment. Proof upon inspection include		
14.0	MANUALS		
14.1	Manuals supplied under this Contract. complete equipment including all compavailable.		
14.2	The following manuals shall be supplie	d with the units when delivered:	
	a) Operator's manual – Two (2) per unibe sent to the Equipment Operator Tra		
	b) Parts and service manuals – one (1) maintenance schedules. CDs are preference.		
15.0	PARTS/LABOUR PRICING		
15.1	Bidder to provide City of Winnipeg Part pricing. <b>State percentage discount-</b>	ts Discount % Pricing from retail parts	%
15.2	Bidder to provide City of Winnipeg Lab labor rate. <b>State percentage discount</b>	or Discount % Pricing from Retail shop t-	%
16.0	FIRST SERVICE PREVENTATIVE MA	AINTENANCE KIT	
16.1		ete replacement set of new OEM filters for ed filters shall include (if applicable to the lydraulic, or otherwise all known	

16.2 The Contractor shall provide a list of factory recommended lubricants to be used with the equipment, as well as a complete cross reference guide for all warranty approved lubricants and filters that can be used during preventative maintenance servicing.

### FORM N: DETAILED SPECIFICATIONS 17061 AG TRACTOR (75HP PTO) WITH CAB

### 1.0 DESCRIPTION OF EQUIPMENT

- 1.1 These specifications describe an <u>Ag Tractor</u> and other equipment and features as specified herein.
- 1.2 The **Ag Tractor** shall be a new 2018 model year or newer.
- 1.3 The <u>Ag Tractor</u> and all other items/components shall be the manufacturer's latest model. The equipment shall be furnished complete and ready for operation. Any parts or accessories not specifically mentioned, but which are required to complete and place the equipment and associated attachments in successful operation shall be furnished as though specifically mentioned in these specifications. The equipment and associated attachments, and all parts thereof, shall conform in strength and quality of material and workmanship, to the best standards and engineering practice of the industry.
- 1.4 It will be the responsibility of the Bidder to inform the City of any errors or omissions in these specifications, for under this Contract the Contractor shall be held responsible for the satisfactory operational function of the equipment.

### 2.0 OTHER SPECIFICATIONS AND STANDARDS

- 2.1 All applicable SAE standards form an integral part of these specifications and shall have precedence in any conflict concerning minimum acceptable standards.
- 2.2 The **Ag Tractor** shall comply with the applicable regulations:

National Safety Mark, NSM = http://www.tc.gc.ca/eng/acts-regulations/acts-road.htm

Manitoba Safety and Health Act, Parts 12, 22 = http://web2.gov.mb.ca/laws/statutes/ccsm/w210e.php and http://www.gov.mb.ca/labour/safety/

Canadian Standards Association, CSA = http://www.csa.ca/about/Default.asp?language=english

Under Writers of Canada, U/L = http://www.ulc.ca/

Society of Automotive Engineers, SAE =http://www.sae.org/

City of Winnipeg Lighting Visibility

Standard=http://winnipeg.ca/matmgt/pdfs/PublicWorksEquipLightingVisibility.pdf.

2.3 It will be the responsibility of the Bidder to inform the City of any deficiencies in these specifications, for under this Contract the Contractor shall be held responsible for the design, performance, reliability and satisfactory operational function of the units.

## 3.0 SERVICE FACILITY

3.1 For the purpose of warranty repairs, the Bidder shall have an authorized service facility located within 10 km of the boundaries of the City of Winnipeg. The facility, or a portion thereof, shall be dedicated to the service and maintenance of the type equipment being offered. Further to B9.1, Bidders shall provide a description of the service facility including, but not limited to, number of qualified service staff, years of service experience, and general service capabilities within three (3) Business Days upon request of the Contract Administrator.

4.0 REFERENCE	S
---------------	---

4.1	Provide five (5) references where this equipment is used in a working environment where climat conditions are similar to the City of Winnipeg.		
5.0	MAKE & MODEL		
5.1	Eligible models are: Kubota M5-091, John Deere 5085M or 5090M, Case Farmall 90C, New Holland Powerstar 90 or EQUIVALENT.		
5.2	State make, model and year of the equipment bid		

## 6.0 <u>INSTRUCTIONS FOR COMPLETION OF SPECIFICATIONS</u>

- 6.1 Each bid will be evaluated based on adherence to all terms, conditions and requirements outlined in the Bid Opportunity package.
- All items in these specifications must be answered indicating compliance or non-compliance.

  BIDDERS SHALL STATE "YES" FOR COMPLIANCE OR STATE DEVIATION, or give reply where requested to do so. Deviations shall be clearly stated and fully detailed. Alternatives will be considered subject to evaluation.
- 6.3 EACH BIDDER IS REQUIRED TO FILL IN EVERY BLANK. FAILURE TO DO SO MAY BE USED AS A BASIS FOR REJECTION OF BID

#### 7.0 PERFORMANCE RELIABILITY

- 7.1 The responsibility for the design of the <u>Ag Tractor</u>, its performance and reliability shall rest upon the Contractor.
- 7.2 The term "repeated failures" as used herein is defined to mean that the same component, subassembly, or assembly develops repeated defects, breakdowns and/or malfunctions rendering the vehicle inoperative, or requiring repeated shop correction, service and/or replacement during the warranty period applicable for said component, subassembly, of assembly. Minor items or ordinary service adjustments are not included, or considered under the scope of "repeated failures", as well as other factors, such as operational damage due to accidents, misuse or lack of proper maintenance, service and lubrication attention by not following the manufacturer's preventative maintenance schedule.
- 7.3 Where the <u>Ag Tractor</u> develops "repeated failures" in service, the Contractor shall make any necessary engineering changes, repairs, alterations or modifications in order to guarantee reliability of performance.
- 7.4 The equipment shall be capable of consistent top performance in City of Winnipeg Environment. Note: The City of Winnipeg has four seasons with ambient temperatures ranging from approximately 90°F (32°C) to -40°F (-40°C)

#### 8.0 FUEL

8.1 Where applicable, all equipment must be fully fuelled upon delivery (no exceptions).

#### 9.0 QUALIFICATIONS OF MANUFACTURER & CONTRACTOR

- 9.1 The manufacturer of the **Ag Tractor** shall have five (5) years continuous experience manufacturing the equipment.
- 9.2 The manufacturer shall have in effect a documented quality control program ensuring that the quality of materials and workmanship, including welding, conforms to the best standards and engineering practice of the industry.
- 9.3 The Contractor shall have five (5) years continuous experience servicing, repairing and maintaining **Ag Tractor and associated attachments** of the type being offered.

### 10.0 SPECIFICATIONS:

#### **ENGINE** 10.1 Engine type Diesel, state manufacturer. 10.2 Tier Tier IV interim or final, state. 10.3 Engine HP (Gross) Approx. 90 HP. 10.4 PTO HP Approx. 75 HP. 10.5 Rated speed, RPM State rated RPM Speed. 10.6 Air cleaner Dry type air cleaner. 10.7 Fuel tank capacity State capacity. The City of Winnipeg requires units to carry enough fuel to run 10 shifts without refueling. Normal usage cutting grass and travel between work sites. 10.8 Throttle Hand or foot throttle control, state. 10.9 Engine block heater Cold weather operation. **ELECTRICAL** 10.10 Alternator Approx. 125 Amps, State. Lockable power disconnect switch Connected to battery. Prevents low-10.11 draw accessories from draining battery in long-term storage. Switch to be lockable with a pad lock. **DRIVE TRAIN** 10.12 **Transmission** Power shuttle with 12 speeds, wet disc clutch. State, No. of speeds for forward and 10.13 No. of speeds reverse. 10.14 Wet, multi disc. Brakes

10.15	Steering	Hydrostatic power steering.	
10.16	Drive	4x4 (4 wheel drive).	
	<u>PTO</u>		
10.17	Туре	Full independent of manual.	
10.18	Rear 540 rpm	Approx. 540/540E (with economy operation that lowers engine RPM to save fuel).	
	HYDRAULICS		
10.19	Pump gpm	State gpm.	
10.20	Total flow	State total gpm flow.	
10.21	Mid mount hydraulic couplers	Remote hydraulics with ability to control two (2) separate functions, quick release connectors.	
10.22	Rear mount hydraulic couplers	Remote hydraulics with ability to control Three (3) separate functions, quick release connectors.	
10.23	Hitch lift	State hitch lift capacity.	
10.24	Hitch category	Adjustable category I and II (3) point hitch.	
10.25	Adjustable stabilizer linkage	To secure rear mounted attachments (check chains not acceptable).	
10.26	Safety "U" Brackets/eyelets or equivalent	For attachment of safety chains from implements.	
	CAB		
10.27	Factory cab	After market not acceptable.	
10.28	Instrumentation	Alternates, warning light- engine oil pressure light. Gauges – water, fuel, tachometer w/ hour meter	
10.29	Cab	Cab with heat and A/C with ROPS with seat belt.	
10.30	Cab doors	Two (2) door opening.	
10.31	Radio	AM/FM/CD or MP3.	
10.32	LED Work lights	Two (2) front and two (2) rear work lights.	
10.33	Seat	Air ride seat with compressor.	
10.34	Wipers	Front and rear wiper/washer.	

10.35	Air circulation	Cab air recirculation.	
10.36	Rear window defrost	Electric grid on rear windows.	
		•	
10.37	Roof vent (pop-up style)	Preferred but not required, <b>state.</b>	
10.38	Sun visor	Front.	
10.39	Cutter/breaker	Combination seat belt cutter and glass breaker.	
10.40	Fire extinguisher	2.5 lbs. High volume ABC type, <b>State</b> location.	
10.41	Safety lighting	Make and Model: Whelen L31 Series Super-LED, SAE Class 1 (or equivalent) Blue/Amber (individual control) Low Dome Beacon, 360 degree visibility. Wired through ignition, lights shall be wired for separate amber and separate blue labelled independently "winter", "off", "summer". The winter mode will turn on both blue and amber, the summer will only turn on the amber lights.	
10.42	Slow moving sign	Slow-moving vehicle warning triangle.	
10.43	Safety flashers, turn signals and brake lights	Safety flasher, turn signals and brake lights required.	
10.44	Back-up alarm	State dB.	
10.45	Horn	Located on steering wheel or dash panel	
10.46	Mirrors	Rear view and view mirrors.	
	ELECTRICAL & REMOTE VALVES		
10.47	Light socket	7 pin connector implement light socket with capability to function brake lights of implements.	
10.48	Remote control valves	Three (3) pairs rear (2 float type valves and 1 self-cancelling valve), two (2) pairs mid mount.	
	TIRES		
10.49	Tire size, agricultural tractor R1	Agricultural R1 tires, <b>state</b> tire size, make/model, front and rear.	
10.50	Spare tires (agricultural tractor R1)	One (1) front and one (1) rear.	

# **DIMENSIONS**

10.51	Length	State overall length with 3 point hitch.	
10.52	Width	State overall width in inches.	
10.53	Wheelbase	State wheelbase in inches.	
10.54	Height	State height to top of cab in inches.	
10.55	Weight	State total operating weight.	
10.56	Radius	State turning radius.	

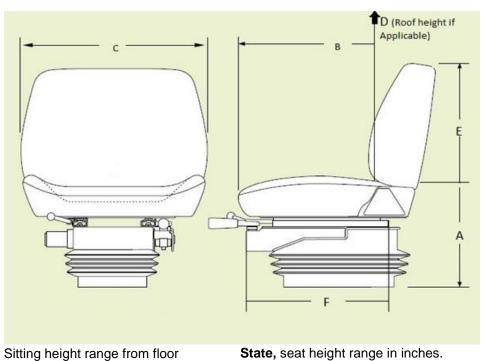
# **ATTACHMENTS**

Note: Options to be priced only as indicated on Form B: Prices Item 5a.

	Option 4: Rear and Side Flail Mowers	S	
10.57	Rear Flail Mower	State, make model being bid.	
10.58	Positioning	Rear centered	
10.59	Cutting width	Approx. 88 inches, <b>state</b> cutting width8 ½ inch right hand offset.	······································
10.60	Cutting knives	Two (2) sets (1 set installed and 1 spare set). Standard cut.	
10.61	Mount	Category I or II, 3-point hitch without offset mounting.	
10.62	Gear box	540 RPM	
10.63	Side Flail Mower	State, make model being bid.	
10.64	Positioning	Side	
10.65	Cutting width	Approx. 74 inches, <b>state</b> cutting width.	
10.66	Cutting knives	Two (2) sets (1 set installed and 1 _ spare set). Standard cut.	
10.67	Gear box	Standard Cut 540 RPM	
10.68	Hydraulic system	Hydraulically driven with a piston pump system. Side flail to be lifted with hydraulic cylinder, cables not acceptable.	

10.69	Hydraulic tank	Capacity approximately 18 Gallon (US). <b>State</b> capacity. Front mounted tank (side mounted tank not acceptable).	
10.70	Combined cutting width of rear and side flail mowers	Approx. 12 feet. Cutting swath of rear and side flail mowers to overlap.	
10.71	Bidder to supply and install counterwei required to complete and place the tracoperation.	ghts (front, rear wheels etc.) that may be ctor and flail mowers in successful	
10.72	Manufacturer of rear flail to be the same	e as side flail.	
10.73	Rear and Side Fail Mowers to be instal	lled on tractor prior to delivery.	
11.0	OPERATOR STATION ERGONOMIC	<u>S</u>	
11.0	OPERATOR STATION ERGONOMICS  Entry/ Exit	<u>S</u>	
11.0		State, height of first step in inches.	
	Entry/ Exit		
11.1	Entry/ Exit First step entry height	State, height of first step in inches.  State, first handhold entry height in	
11.1 11.2	Entry/ Exit  First step entry height  First handhold entry height	State, height of first step in inches.  State, first handhold entry height in inches.	

# Seat (use below diagram to answer questions)



11.6	Sitting height range from floor
	(where feet rest) (A)
117	Coat langth/donth (D)

**State,** seat length/depth in inches.

Seat length/depth (B) 11.7

11.8	Seat width (C)	State, seat width in inches.	
11.9	Cab height from seat to roof (if applicable) (D)	State, cab height range in inches.	
11.10	Back rest height (E)	State, back rest height in inches.	
11.11	Seat travel range (F)	State, seat travel in inches.	
11.12	Lumbar support	Is lumbar support provided (Y or N)?	
11.13	Head rest	Is head rest provided (Y or N)?	
11.14	Seat is made of breathable material	State, type of seat material.	
	Operation		
11.15	Reaching distance to usual work	State, reaching distance in inches.	
11.16	Maximum reaching distance	State, maximum reach distance in	
11.17	Adjustable pedals (accelerator/brake/clutch)	inches. Are pedals adjustable (Y or N)?	
11.18	Adjustable steering wheel	Is steering wheel adjustable (Y or N)?	
11.19	Adjustable shoulder belt	Is belt adjustable and anchored (Y or N)?	
	Cargo Area		
11.20	Lid opens to provide adequate space	Lid opens to provide adequate space.	
11.21	Loading height	State, trunk height in inches.	
	Environment		
11.22	Operator compartment is insulated from equipment noise (while operating)	State, dBA inside cab while operating.	
11.23	Operator insulated from equipment vibration	Is operator insulated from vibration (Y or N)?	
11.24	Heating/cooling systems	State, cab temperature range.	
11.25	Cab lighting	State, lumens inside cab.	
12.0	WARRANTY		
		(Complete Machine) Warranty 2 years	
12.1	Basic coverage	(Complete Machine) Warranty 2 years, 2000 hours.	
12.2	Powertrain	(Engine, Transmission) Warranty 2 years 2000 hours.	

12.3	Hydraulics warranty	(Hydraulics) Warranty 2 years, 2000 hours.	
12.4	Batteries warranty	(Batteries) Warranty 1 year.	
12.5	Tires warranty	(Tires) Warranty 1 year.	
12.6	Electrical warranty	(Electrical) Warranty 2 years, 2000 hours.	
12.7	All warranty information shall be detail successful bidder shall provide all pub of the equipment. Bidder shall state all	lished warranty information upon delivery	
13.0	DELIVERY		
13.1	applicable) to the WFMA 185 Tecums	I be serviced, ready for operation repaid, including invoice and N.I.V.S. (if eh Street, Winnipeg MB. The successful tor Administrator the delivery address prior	
13.2	Delivery Time: To be delivered within 15, 2018. Equipment shall be delivered Business Days.	the approximate time frame March 1 to ed between 8:00 am and 2:00 pm on	
13.3	Delivery Contact: The Contractor shall prior to delivery of the equipment.	I contact the Contract Administrator	
13.4	P.D.I: A pre-delivery inspection shall be equipment. Proof upon inspection includes		
14.0	MANUALS		
14.1	Manuals supplied under this Contract. complete equipment including all compavailable.	The manuals shall cover the ponents thereof, CD is preferred where	
14.2	The following manuals shall be supplied	ed with the units when delivered:	
	a) Operator's manual – Two (2) per un be sent to the Equipment Operator Tra		
	b) Parts and service manuals – one (1 maintenance schedules. CDs are pre-	) complete sets including preventative ferred.	
15.0	PARTS/LABOUR PRICING		
15.1	Bidder to provide City of Winnipeg Parpricing. <b>State percentage discount-</b>	rts Discount % Pricing from retail parts	%
15.2	Bidder to provide City of Winnipeg Lab labor rate. State percentage discoun	oor Discount % Pricing from Retail shop	%

16.0 <b>FIR</b>	ST SERV	ICE PRE\	/ENTATIVE	MAINTEN	IANCE KIT
-----------------	---------	----------	-----------	---------	-----------

16.1	In order to assure minimum downtime of the equipment in future service, the Contractor shall provide one (1) complete replacement set of new OEM filters for each unit purchased. The set of required filters shall include (if applicable to the equipment type) air, fuel, oil, cab and hydraulic, or otherwise all known necessary common replacement filters required for the first preventative maintenance servicing.	
16.2	The Contractor shall provide a list of factory recommended lubricants to be used with the equipment, as well as a complete cross reference guide for all warranty approved lubricants and filters that can be used during preventative maintenance servicing.	